The Defect Elimination Course

Course Notes

Use this document to take notes as you progress through the course.

As you progress through this course, think of how you could utilize this information and start developing or adding to your defect elimination road map after each module, rather than waiting until the end.

Make sure you mark items that you need more information on so you can reach out to us for help.


Course Introduction

Welcome Message Defect Elimination Introduction




The Defect Elimination Program

The Defect Elimination Program Introduction People & Roles Communication & Engagement Program Health & Assessment




The Defect Elimination Process

The Defect Elimination Process Introduction



Left to Right Defect Elimination Process


Identify the Defects Prioritize the Defects Analyze the Defects





Left to Right Defect Elimination Process


Develop Solutions for the Defects Implement the Solutions Verify and Sustain the Improvement






Right to Left Defect Elimination Process

Identify the Defects Prioritize the Defects Analyze the Defects



Right to Left Defect Elimination Process

Develop Solutions for the Defects Implement the Solutions Verify and Sustain the Improvement



Course Closeout

Final Thoughts Closeout Message	



Thankyou for taking "The Defect Elimination Course"

One last word...

If you're viewing this message then you have obviously completed the course material, passed the quizzes, begun developing you defect elimination roadmap, and are now eager to start your defect elimination journey.

I do encourage you to reach out with questions, comments, and requests if you need more information.

I also want to offer as part of purchasing this course 3 hours of my time to consult with you and help you fine tune your defect elimination road map and how you're going to start your defect elimination journey.

There's a button on the defect elimination course landing page just below where the course content is, that says "schedule here" this is where you'll go to send me a note to say you're ready to schedule some time.

